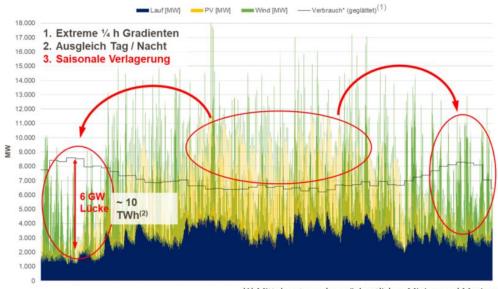


Sector coupling, hydrogen and biomethan Competence Center Training

Joint Information Day Vienna, 05.12.2019

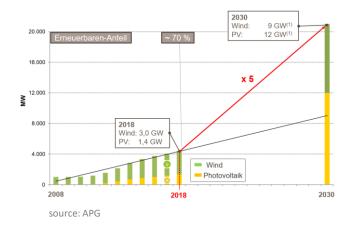
- Sector coupling
 - Why do we need it?
- ▶ What contribution does AGGM make?
 - Hydrogen map
 - Biogas map
- ► Competence Center Training

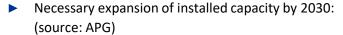
- Joint consideration of all energy systems: electricity, gas, heat, mobility
- Central element of #mission2030 to achieve the 2030 climate goals
 - ▶ 100% electricity production from renewable energy sources, national, balanced
 - by 2030 GHG reduction: minus 36% compared to 1990



(1) Mittelwert aus den wöchentlichen Minima und Maxima
(2) Notwendigkeit zur saisonale Verlagerung

Quelle: APG

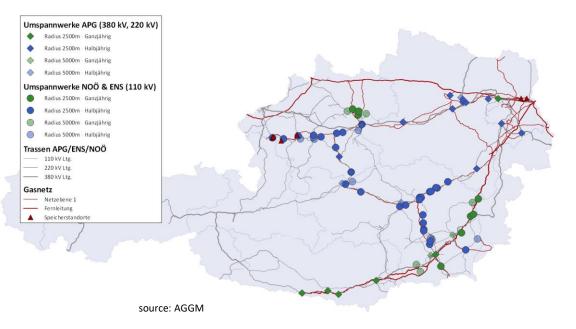




- wind x 3
- PV x 9
- Seasonal storage in the TWh range only possible with powerto-gas
- Necessary installed power-to-gas capacity 2030: approx. 2 GW (Source: APG)



- transformable energy potential in the gas distribution network: up to 11 TWh per year as hydrogen
- With additional methanisation, all available (surplus) electricity could be fully utilized at all times.
- In combination with the biogas plants as CO₂ source, methanisation would double the biomethane output!



Objective:

 determination of optimal sites for hydrogen injection into the gas grid

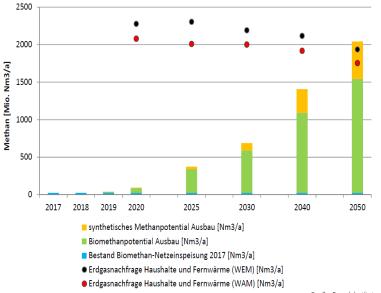
Analysis of:

- Power grid data (220 + 380 kV grid, 110 kV grid - selection)
- Gas network data (transmission and distribution network)
- Seasonal flow profiles in the gas networks

Result:

 sites with firm / interruptible injection of hydrogen in the gas grid by electrolysis

- Study by the Johannes Kepler University Linz: "Increasing the use of renewable methane in the heating sector"
 - First stage: until 2030:
 - 600 million Nm³/a biomethane
 - Second stage: 2030 to 2050
 - 1.5 billion Nm³/a biomethane + 0.5 billion Nm³/a synthetic methane
- ➤ Other studies indicate a biomethane potential of 1.5 to 4 billion Nm³/a

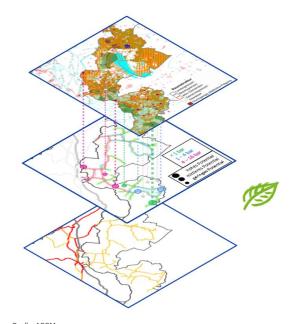


Quelle: Energieinstitut an der JKU Linz

- Study commissied by ÖVGW
- ▶ The study looked at 187 out of about 301 plants

Present value of CAPEX + OPEX over 20 jears [million EUR]	Number of plants	Power [Nm³/h biomethan]	Energy per year [approx. million Nm³/a]
100	74	16.813	140
200	133	23.119	184
313	187	25.991	204

- ► The cost of connecting existing biogas plants to the gas grid is approximately 5 10% of the total cost of biomethane generation
- ▶ The cost of gas treatment is approximately 17% of the total cost of biomethane generation



Quelle: AGGM

- Development of additional potential
- Project AGGM:
 - Creation of a biogas map
 - Identification of suitable zones for the connection of biogas plants to the gas network
- Pilot project with Netz Burgenland
 - Analysis to identify the best connecting points

- Training objectives
 - Description of the Austrian gas market model
 - regulatory framework for trading within the Austrian gas market
- Dates:
 - > 02.-03.03.2020 in German
 - 13.-14.10.2020 in Englisch
- Registration:
 - www.aggm.at by February 2020
- Solo AGGM CCT
 - 22.4. 2020 DF
 - 12.11.2020 DE

- ▶ 1st day: AGGM topics
 - Modul 1: Austrian gas market model introduction
 - Modul 2: Capacities and third party access
 - Modul 3: Infrastructure planning
 - Modul 4: Balance group registration and data publication
 - Modul 5: Schedule management, balancing, gas flow management
 - Modul 6: Congestion management
- ▶ 2nd day: CEGH topics
 - Austrian Market model
 - CEGH at a glance
 - Virtual trading point
 - PEGAS CEGH Gas Exchange
 - Legal topics

DI Helmut Wernhart

AGGM Austrian Gas Grid Management AG Floridsdorfer Hauptstraße 1 floridotower 1210 Wien / Vienna Austria

Tel. +43 (1) 27 560-28872 Fax +43 (1) 27 560-628872 helmut.wernhart@aggm.at www.aggm.at



Market Information

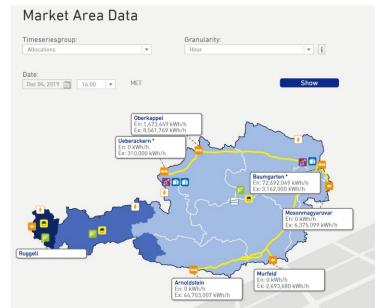
Market and Distribution Area Manager (MADAM)

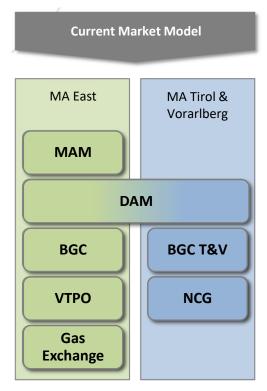
- Amendments to the terms and conditions of AGGM
- ► Standard and flexible products of the Merit Order Lists
- ► News from the AGGM-Platform
- ► The new balancing regime 2021 according to the draft Gas Market Model Ordinance 2020

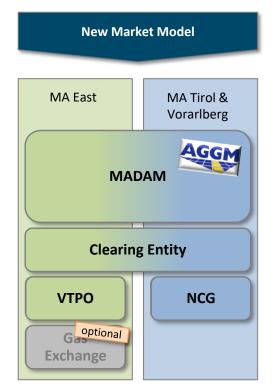
- The sum of the balancing incentive markups, which triggers a payment obligation, increased to € 500,-
- After termination of the balance group representative activities in the market area east, AGGM settles remaining imbalances on the carry-forward account at the reference price of the VTP of the last day of BGR-activity

- Location based products with respect to shortfall situations in the distribution area
- Standard products of the Merit Order List
 - Fulfillment usually at storage entries or exits
 - Binding offers day ahead or within day
 - 30 minutes call lead time for AGGM
- ► Flexible products of the Merit Order List
 - Fulfillment at end consumers greater then 10MW capacity (or respective oversupply)
 - Binding offers with individual structure and lead time
- No nomination procedure necessary
- ► Please register at the Balance Group Coordinator AGCS under https://www.agcs.at/de/registrierung/anbieter-fuer-physikalische-ae

- Austria Map
 - Overview on technical, booked, nominated, and renominated capacities, as well as physical flows at the entry and exits points
 - with links to the respective time series displays on the platform
 - Aggregated information at Baumgarten and Überackern (aggregated by AGGM)
 - Allocation data now available
- Allocation data on BG-Level in the Log-in Area now
 - available intra-day and day-ahead
 - additionally downloadable via API interface








Source: E-Control

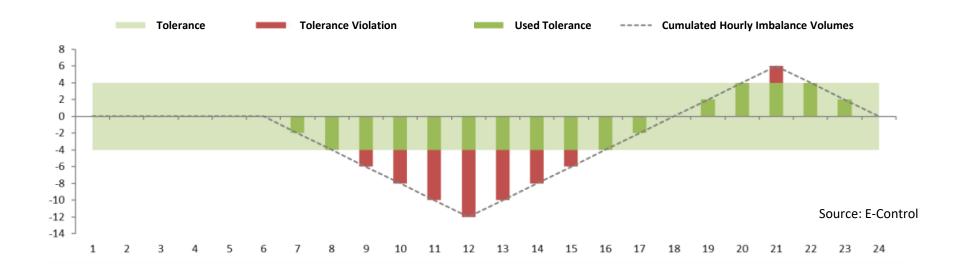
^{*}according to the draft Gas Market Model Ordinance 2020

- Integrated daily balancing (transition & distribution system)
 - Marginal sell or buy price with application of 3% small adjustment according to NC BAL
- Within day obligations
 - Page 9
- Market area status and balance group status
 - Page 10
- Cancellation of end consumer nominations
 - Except large end consumer schedules for operational reasons
- ► Commercial neutrality and cost allocation
 - Page 11
- Adjustments on DSO Level
 - Slide 12



Source: E-Control

- ▶ **4%** tolerance on the daily end consumer allocation
- Pricing: Netted average costs of BE bought and sold / cumulated hourly imbalance volume per gas day
- ▶ To be charged only in cases when MADAM buys and sells BE within gas day



- Market area status data provision
 - Market area balance
 - Physical balancing information (volumes, prices, etc.)
 - Market area demand
 - Linepack limits and usage
- Balance group status data provision
 - Individual daily imbalance calculated from
 - Nominations
 - SLP-forecasts
 - Preliminary end consumer meter data
 - Preliminary calculated end consumer data
 - Preliminary allocated renewable gas production volumes

- Commercial neutrality
 - balancing costs and revenues out of balancing activities by the MADAM and imbalance charges towards balance group representatives
 - insured by neutrality charges set every 3 months by the clearing entity

From the perspective of an balance group responsible:

- Cancellation of the residual load allocation as a balancing component for end consumer supplying balance groups
- ▶ Preliminaries for the application of actual calorific values for the clearing and invoicing of end consumers as of 2023

▶ End of 2019: Publication of the Gas Market Model Ordinance 2020

▶ 1st October 2021: Start of the new balancing regime

▶ 1st January 2023: Start of applying actual calorific values for the clearing and

invoicing of end consumers

► Please register for our Newsletter under https://platform.aggm.at/mgm/news/newsletter/subscribe.do

Gernot Haider

Floridsdorfer Hauptstraße 1 floridotower 1210 Wien / Vienna Austria Tel. +43 (1) 27 560-28830 Fax +43 (1) 27 560-628872 gernot.haider@aggm.at www.aggm.at